

MITSUBISHI GAS CHEMICAL

OXYCAPTTM MULTILAYER PLASTIC VIAL AND SYRINGE

Here, Shota Arakawa, Research Manager, and Tomohiro Suzuki, Associate General Manager, of Mitsubishi Gas Chemical, discuss MGC's OXYCAPTTM vial and syringe primary containers, including the OXYCAPTTM material and product offering, as well as where MGC sees OXYCAPTTM fitting into the modern pharmaceutical market.

INTRODUCTION

Although essential for humans, oxygen is basically unnecessary for processed foods and drugs. Over 40 years ago, Mitsubishi Gas Chemical (MGC) developed an oxygen absorber called AGELESS® which prevents the oxidation of foods. Since then, AGELESS® has been used in a variety of food products worldwide and MGC has been a leading company in the oxygenabsorber field. AGELESS® has also been used for drug products, such as intravenous (IV) solutions, prefilled syringes, ampoules and tablets, for many years, especially in the Japanese market. It significantly contributes to stabilising the efficacy of drugs and extending their shelf life. However, the use of an oxygen absorber is not as common in the US or Europe, as additional items, including dispensing machinery, sealing equipment and secondary packaging with high gas barrier, are needed to apply the absorber.

Therefore, MGC began developing alternative technologies to the oxygen absorber. Firstly, MGC developed a new oxygen-absorbing polymer, which featured a very low level of extractables and demonstrated no degradation, even after absorbing oxygen. Secondly, MGC sought an improvement on the existing multilayer-moulding technology which has often been used in the beverage industry to enhance the oxygen and carbon dioxide barrier provided by the packaging. By combining these two technologies, MGC has successfully developed a multilayered plastic vial and syringe called OXYCAPT[™] (Figure 1).





Shota Arakawa Research Manager T: +81 463 21 8627 E: shota-arakawa@mgc.co.jp



Tomohiro Suzuki Associate General Manager T: +81 332 83 4913 E: tomohiro-suzuki@mgc.co.jp

Mitsubishi Gas Chemical Company Inc Mitsubishi Building 5-2 Marunouchi 2 Chiyoda-ku Tokyo 100-8324 Japan

www.mgc.co.jp/eng

"The COP layers give OXYCAPT™ the traditional characteristic advantages of polymer syringes, while the new polyester plays a role as an oxygen and UV barrier to address the weaknesses inherent in using COP alone."

OXYCAPT™ PRODUCT OVERVIEW

The OXYCAPT[™] vial and syringe consists of three layers (Figure 2). The inner and outer layers are made of cyclo-olefin polymer (COP), the most reliable polymer used by the pharma industry. The middle layer is made of a novel polyester that has been developed by MGC. The COP layers give

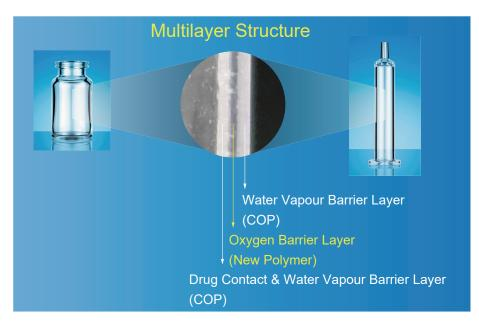


Figure 2: Multilayer structure of OXYCAPT™.

OXYCAPT[™] the traditional characteristic advantages of polymer syringes (high water vapour barrier, very low extractables,

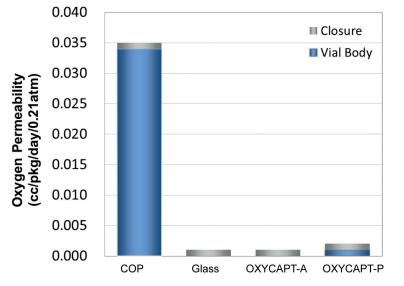


Figure 3: Oxygen permeability comparison of a typical COP, glass, OXYCAPT-A and OXYCAPT-P.

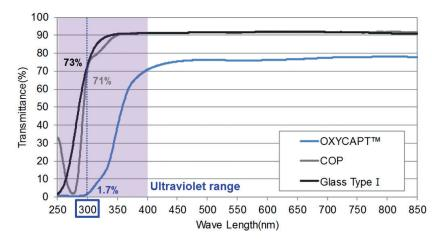


Figure 4: UV light transmittance comparison of a typical COP, Type I glass and OXYCAPT™.

high pH stability, low protein adsorption, high break resistance, etc.), while the new polyester plays a role as an oxygen and UV barrier to address the weaknesses inherent in using COP alone.

There are two types of OXYCAPTTM multilayer plastic vial and syringe - OXYCAPT-A and OXYCAPT-P. OXYCAPT-A has achieved a glass-like oxygen barrier. According to some internal studies, thanks to its oxygen-absorbing function, OXYCAPT-A can maintain lower oxygen concentrations in the headspace than Type 1 glass. OXYCAPT-P has also achieved an excellent oxygen barrier, although there is no oxygen-absorbing function. For example, the oxygen barrier of the OXYCAPT-P vial is about 20 times better than that of a COP monolayer vial (Figure 3). OXYCAPT-A is particularly suitable for oxygen-sensitive drugs and OXYCAPT-P is recommended for all drugs.

Barrier Properties

OXYCAPTTM is an excellent UV barrier. Although about 70% of UV light of 300 nm transmits through glass and COP, only 1.7% of UV light transmits through OXYCAPTTM (Figure 4). MGC has confirmed this feature also contributes to the stability of biologics.

Regarding the water vapour barrier, OXYCAPT[™] cannot reach the performance of glass. However, it is similar to COP, which has been used for injectable drugs for a long time, and easily meets the requirements of a water vapour barrier in International Council for Harmonisation of Technical Requirements for Pharmaceuticals for Human Use (ICH) guidelines.

Extractables

Studies have shown extremely low extractables from OXYCAPT™. One study was conducted to confirm volatile, semivolatile and non-volatile impurities from OXYCAPT[™]. Water and four solutions (50% ethanol, NaCl, NaOH and H3PO4) were selected, and impurities were measured by gas chromatography-mass spectrometry (GC-MS) and liquid chromatography-UV spectroscopy-mass spectrometry (LC-UV-MS) after 70 days at 40°C. Compared with the blank, impurities were not detected in OXYCAPTTM containers. A second study confirmed that inorganic extractables levels from OXYCAPTTM were similar to those from COP, which is well known as an extremely pure polymer, and with a better extractables profile than Type 1 glass. Lower levels of inorganic extractables are known to contribute to better pH stability in drug products (Figure 5).

Syringe Construction

The OXYCAPT[™] syringe consists of a tip cap, a barrel, a polytetrafluoroethylenelaminated stopper and a plunger rod (Figure 6). Although a very small amount of silicone oil is sprayed on the stoppers of OXYCAPT[™] syringes, no silicone oil is baked on the barrel. According to our internal studies using existing antibodies, MGC has found that this feature leads to much less protein aggregation compared with existing Type 1 glass syringes.

The OXYCAPT[™] vial and syringe is produced by co-injection moulding technology. Although this technology has been applied to beverage bottles for many years, MGC is the first company that has succeeded in applying it to multilayer plastic syringes. MGC has also developed the

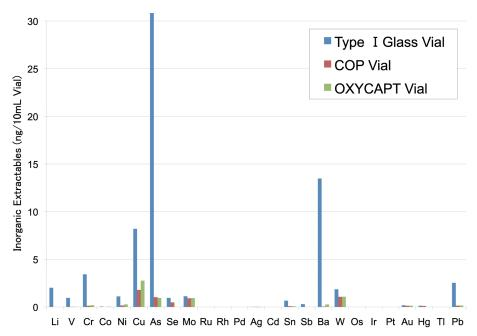


Figure 5: Inorganic extractables comparison of a typical COP, Type I glass and OXYCAPT™.

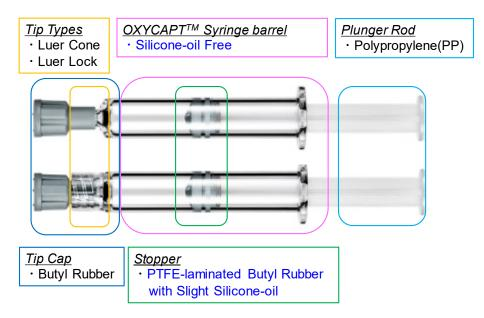


Figure 6: Components of an OXYCAPT™ syringe.

SUBSCRIBE TODAY! PRINT SUBSCRIPTION £99/YR + POSTAGE www.ondrugdelivery.com/subscribe inspection methods for the oxygen barrier layer. All the containers are 100% inspected by state-of-the-art machinery.

The latest dropping tests for these syringes were conducted based on ISO

11608-1:2014 (requirements and testing methods for needle-based injection systems). Gamma-sterilised OXYCAPTTM 1 mL long syringes and existing Type 1 glass syringes were dropped from a height of

Samples	Numbers of Breakage at 1st Testing (for whole parts)	Numbers of Breakage at 2nd Testing (for flange part)	Numbers of Breakage at 3rd Testing (For lure part)	Numbers of Syringes without Breakage through 3 Testing
OXYCAPT™	0/20	0/20	0/20	20/20
Glass	12/20	10/20 (From 1st testing: 5/8) (New: 5/12)	2/20 (From 1st testing: 1/3) (From 2nd testing: 1/7) (New: 0/10)	2/20

Table 1: Data from MGC's latest drop testing of OXYCAPT™ and glass syringes.



Figure 7: Nest and tub storage for OXYCAPT™ vials and syringes.

Туре	Volume	ISO	Parts	Option
Vial	2 mL	ISO 8362-1	Vial	Bulk or RTU
	6 mL	ISO 8362-1	Vial	Bulk or RTU
	10 mL	ISO 8362-1	Vial	Bulk or RTU
	20 mL	ISO 8362-1	Vial	Bulk or RTU
Syringe	1 mL Long	ISO 11040-6	Barrel, Tip Cap, Stopper, Plunger Rod	RTU
	2.25 mL	ISO 11040-6	Barrel, Tip Cap, Stopper, Plunger Rod	RTU

Table 2: MGC's OXYCAPT™ product portfolio.

OXYCAPT™ Syringe with Needle

- ✓OXYCAPT™ multilayer plastic syringe with staked needle ✓Several sizes of gauge and needle length
- ✓ Tungsten-free, glue-free (adapter made by insert moulding)
 ✓ Ultrasonic welding with syringe barrel and adapter with needle
- ✓ Adhesive free
- ✓ISO 7864 (Needle), ISO 7886-1 (Syringe)

Figure 8: OXYCAPT™ staked-needle syringe, currently under development.

1 m three times (once horizontally and twice vertically) onto a steel plate. Although 90% of the glass syringes were broken, no breakage was observed in the OXYCAPT[™] syringes (Table 1).

OXYCAPT™ ON THE MARKET

MGC can offer bulk vial, ready-to-use (RTU) vial and RTU syringes. Regarding the RTU products, vials and syringes are provided in ISO-based nest and tub formats (Figure 7). The nest and tub are mainly sterilised by gamma ray. There are 2 mL, 6 mL, 10 mL and 20 mL for vials, and 1 mL long and 2.25 mL for syringes (Table 2). MGC is willing to provide samples for initial testing free of charge.

Each polymer meets the requirements of USP 661, USP87, USP88 and EP, and has been filed in the US FDA's drug master file (DMF). The vials and syringes are also compliant with each pharmacopoeia and have been filed in the DMF. The syringes are produced and controlled in accordance with ISO 13485.

The primary target market for OXCAPTTM is the therapeutic application of biologics. As mentioned in ICH Q5C (Stability of Biotechnological/Biological Products), oxidation is one of the causes of protein instability. As such, the oxygen and UV barrier properties of OXYCAPTTM

"MGC believes that OXYCAPT™ would be very suitable as a primary container material for epinephrine, because it is well known as an oxygen-sensitive drug."



will definitely contribute to the stability of biologics stored within. Also, some drug developers have started evaluating the OXYCAPT[™] vial for their gene and cell therapy recently; the RTU vial is sterilised by gamma radiation, making it ideal for protein-based drugs.

In addition, MGC believes that OXYCAPT[™] would be very suitable as a primary container material for epinephrine, because it is well known as an oxygensensitive drug. Storing epinephrine in glass also has the problem of glass breakage, a serious issue for an emergency drug, and therefore some suppliers have tried to develop new pen injectors using polymers as the primary container.

MGC has previously been asked to develop staked-needle multilayer plastic syringes by some of its customers. As such, MGC started tackling development a few years ago and recently decided to invest in a production facility for staked-needle syringes. The necessary equipment will be installed by March 2021. OXYCAPTTM syringe, with staked needle, has some special

ABOUT THE AUTHORS

Shota Arakawa is a Researcher in the Advanced Business Development Division of Mitsubishi Gas Chemical. He gained a Diploma in Science in 2007 and a Masters Degree of Science in 2009 from Osaka University (Japan). Since April 2009 he has been in charge of macromolecular science, especially in synthesis of polymers and material development, for MGC. In 2012 he joined the development team for OXYCAPTTM.

Tomohiro Suzuki is an Associate General Manager at Mitsubishi Gas Chemical, having joined the company in 1998. He belonged to the Oxygen Absorbers Division until 2011, and was transferred to the Advanced Business Development Division in 2012 to be a member of the OXYCAPTTM development team. Since then, he has been in charge of marketing of the OXYCAPTTM plastic vial and syringe.

ON drugDELIVERY

features, such as being free from tungsten, glue and adhesives, and will be available with several gauges and lengths (Figure 8).

CONCLUSION

In conclusion, OXYCAPT[™] has been developed to solve the current problems in the pharmaceutical industry. In addition to the special features of COP, such as a strong water vapour barrier, high breakage resistance, very low extractables and low protein adsorption, OXYCAPT[™] provides a strong oxygen and UV barrier. MGC believes that OXYCAPT[™] brings a lot of benefits to the rapidly growing biologics and regenerative medicines market.

ABOUT THE COMPANY

Mitsubishi Gas Chemical does business in a wide range of fields, from basic chemicals to fine chemicals and functional materials. MGC established an Advanced Business Development Division in 2012 as a centre for continually creating new businesses, and developed the OXYCAPT[™] plastic vial and syringe as an alternative to glass containers.

ON drugDELIVERY GLORAL BARCTION OCT

2224 August 2006 EXPERT VIEW: SELECTING OPTIMAL FORMULATION TECHNOLOGY FOR BETTER PATIENT TREATMENT

PHARMA'S GO-TO SOURCE FOR DRUG DELIVERY INDUSTRY INFORMATION & INTELLIGENCE




SUBSCRIBE TODAY

www.ondrugdelivery.com



OXYCAPT[™] Plastic Vial & Syringe

Multilayer Structure





Water Vapor Barrier Layer (COP) Oxygen Barrier Layer (New Polymer)

Drug Contact Layer (COP)

- Excellent Oxygen Barrier
- High Water Vapor Barrier
- Very Low Extractables
- Low Protein Adsorption
- Excellent Ultraviolet Barrier
- High Break Resistance
- High pH Stability
- Silicone Oil Free Barrel
- Gamma-sterilized Vial & Syringe
- Customizable
- For Biologics & Regenerative Medicine



Mitsubishi Gas Chemical Company,Inc. https://www.mgc.co.jp/eng/products/abd/oxycapt.html Mitsubishi Gas Chemical America, Inc. http://www.mgc-a.com E-mail: nb3.pharmapackage@mgc.co.jp





