

MITSUBISHI GAS CHEMICAL

NEW EXTRACTABLES DATA FOR OXYCAPTTM MULTILAYER PLASTIC VIAL FOR BIOLOGICS & GENE/CELL THERAPY

In this article, Hiroki Hasegawa, MD, Researcher, and Tomohiro Suzuki, Associate General Manager, both at Mitsubishi Gas Chemical, review the properties of OXYCAPT[™], the company's multilayer material for primary biologic packaging, and share the data from the latest study on OXYCAPT's extractables profile.

INTRODUCTION

Mitsubishi Gas Chemical (MGC) is a leading company in the field of specialist polymers with oxygen-absorbing or barrier functions. In 2019, MGC launched OXYCAPTTM multilayer plastic vial & syringe, which offer excellent oxygen and ultraviolet barrier properties. Since then, a lot of biologics and gene/cell therapy companies have evaluated OXYCAPT for their products. Based on these customers' requests, MGC has conducted new extractables studies, the results of which will be discussed in the latter half of this article.

In recent news regarding OXYCAPT syringe, MGC signed a letter of intent with Becton Dickinson (BD) in May 2022 and has started earnest discussions to apply its multilayer technology to next-generation prefilled syringes for biologics. Therefore, MGC has tentatively stopped introducing the current version of OXYCAPT syringe to customers. MGC believes this collaboration will be helpful for pharmaceutical companies to develop novel and sensitive future drugs safely.

"OXYCAPT is a multilayer plastic vial developed by MGC that offers a number of advantageous qualities as a primary drug container."





Hiroki Hasegawa Researcher T: +81 463 21 8627 E: hiroki-hasegawa@mgc.co.jp



Tomohiro Suzuki Associate General Manager T: +81 332 83 4913 E: tomohiro-suzuki@mgc.co.jp

Mitsubishi Gas Chemical Company, Inc Mitsubishi Building 5-2 Marunouchi 2 Chiyoda-ku Tokyo 100-8324 Japan

www.mgc.co.jp/eng



OXYCAPT is a multilayer plastic vial developed by MGC that offers a number of advantageous qualities as a primary drug container (Figure 1). MGC continuously conducts tests to confirm OXYCAPT's excellent properties, including:

- Excellent oxygen and ultraviolet (UV) light barrier
- Strong water vapour barrier
- Very low extractables
- High pH stability
- Low protein adsorption and aggregation
- High transparency
- High break resistance
- Easy disposability
- Lightweight material.

OXYCAPT OVERVIEW

OXYCAPT consists of three layers – the drug contact layer and the outer layer are made of cyclic-olefin polymer (COP), and the oxygen barrier layer is made of MGC's novel polyester (Figure 2). One variety of OXYCAPT, OXYCAPT-P, provides an excellent oxygen barrier. For example, the oxygen barrier of an OXYCAPT-P vial is about 20 times better than that of a COP monolayer vial (Figure 3).

MGC recently obtained a report on the environmental impact of glass and plastic containers for medical use from a Japanese research company. The report shows that plastic containers for medical use are much more environmentally friendly compared

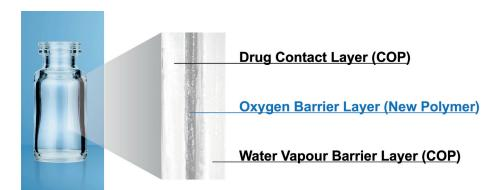


Figure 2: Multilayer structure of OXYCAPT.

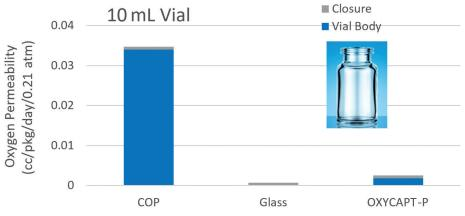


Figure 3: Oxygen permeability comparison of a typical COP, glass and OXYCAPT-P.

with glass containers. For example, the carbon footprint, nitrogen oxides emissions, sulfur oxides emissions and water consumption associated with plastic containers for medical use are several times smaller than those of their glass equivalents. Furthermore, OXYCAPT provides an excellent UV barrier. While about 70% of 300 nm UV light transmits through glass and COP, only 1.7% transmits through OXYCAPT (Figure 4). MGC has confirmed that this feature contributes to the stability of biologics.

While OXYCAPT cannot reach the performance of glass with respect to acting as a water vapour barrier, its properties are similar to those of COP, which has been used for injectable drugs for a long time. This means that OXYCAPT easily meets the requirements of a water vapour barrier set out by the International Council for Harmonisation (ICH) guidelines.

The OXYCAPT vial is produced by co-injection blow-moulding technology. MGC has also developed inspection methods for testing the oxygen barrier layer. All the containers are fully inspected by state-of-the-art inspection machinery.

Each polymer meets the requirements of US Pharmacopeia (USP) regulations USP <661>, USP <87> and USP <88>, as well as those of the European Pharmacopoeia, and has been filed in the US FDA's drug master file (DMF). The vials are also compliant with each pharmacopoeia and have been filed in the DMF.

"While about 70% of 300 nm UV light transmits through glass and COP, only 1.7% transmits through OXYCAPT."

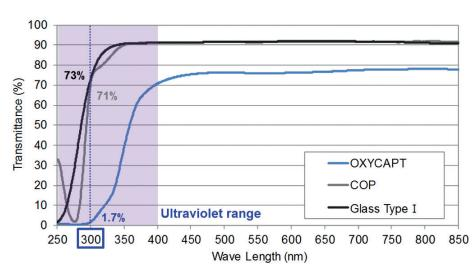


Figure 4: UV light transmittance comparison of a typical COP, Type 1 glass and OXYCAPT.



Figure 5: OXYCAPT plastic vial in a standard nest and tub format.



Figure 6: OXYCAPT plastic vial in a standard tray format.

MGC can offer bulk vials and readyto-use (RTU) vials, with its RTU products provided in standard nest and tub (Figure 5) or tray (Figure 6) formats. The nest and tub are mainly sterilised using gamma rays. There are 2, 6, 10 and 20 mL variants for vials (Table 1). MGC is willing to provide samples for initial testing free of charge.

The primary target market for OXYCAPT is the therapeutic application of biologics. As mentioned in ICH Q5C (Stability of Biotechnological/Biological Products), oxidation is one of the causes

ISO 8362-1 Vial	Length (mm)	Width (mm)	Outer Diameter of Flange (mm)	Inner Diameter of Flange (mm)	Packaging Option	
2R (2 mL)	35	16	13	7	Nest or Tray	
6R (6 mL)	40	22	20	12.6	Nest or Tray	
10R (10 mL)	45	24	20	12.6	Nest or Tray	
20R (20 mL)	55	30	20	12.6	Nest or Tray	

Table 1: MGC's OXYCAPT product portfolio.

"The primary target market for OXYCAPT is the therapeutic application of biologics."

of protein instability. As such, the oxygen and UV barrier properties of OXYCAPT will definitely contribute to the stability of biologics stored within. Furthermore, some drug developers have recently started evaluating the OXYCAPT vials for their gene and cell therapies; the RTU vial is sterilised by gamma radiation, making it ideal for protein-based drugs.

NEW EXTRACTABLES DATA

The latest studies conducted by MGC have shown an outstanding characteristic of OXYCAPT – extremely low levels of extractables. An organic and elemental extractables study, performed in collaboration with an outsourcing pharmaceutical company, was conducted using MGC's container closure system (CCS) comprised of a 20 mL OXYCAPT vial sterilised with 40 kGy gamma rays and a normal butyl rubber stopper.

In order to detect and quantify organic analytes, volatile compounds were measured by HS-GC-MS (headspace gas chromatography-mass spectrometry). Moreover, non-polar, volatile and semivolatile compounds were measured by GC-MS, whereas LC-UV-MS (liquid chromatography-ultraviolet spectroscopy/ mass spectrometry) was used to detect compounds with varying polarity and volatility. Furthermore, levels of the elemental impurities specified in ICH Q3D plus aluminium and tungsten were detected and quantified by inductively coupled plasma mass spectrometry (ICP-MS).

These studies were conducted by a 48-hour incubation at 50°C of the OXYCAPT CCS with four different formulations:

- 0.1% aqueous polysorbate 20 (PS-20)
- 0.1 M phosphate buffer at pH 3
- 0.1 M phosphate buffer at pH 10
- 50% ethanol solution.

These extraction solutions cover those outlined in the latest draft of USP <665>. After incubation, a sample work-up for

Analytical method	Solution	Sample work-up	AET (ppm)	Compounds found above AET	
	0.1 % PS-20	Direct	0.015	No nocho mono	
HS-GC-MS	pH 3 buffer	Direct		No peaks were detected at levels	
	pH 10 buffer	Direct		above the AET	
	0.1 % PS-20	Extraction			
	50% EtOH	Extraction		No peaks were detected at levels above the AET	
GC-MS	pH 3 buffer	Extraction	0.3		
	pH 10 buffer	Extraction			
	50% EtOH	Evaporation			
	0.1 % PS-20	Extraction			
	50% EtOH	Extraction		No peaks were detected at levels	
LC-UV-MS	pH 3 buffer	Extraction	0.3		
	pH 10 buffer	Extraction		above the AET	
	50% EtOH	Evaporation			

Table 2: Organic extractables profile of OXYCAPT.

each solvent and analysis method was performed. It was then confirmed whether or not there were any organic extractables that exceeded the analytical evaluation threshold (AET). Each AET of HS-GC-MS, GC-MS and LC-UV-MS was determined by calculation with respect to the safety concern threshold (1.5 µg),

"The results of the analyses with HS-GC-MS, GC-MS and LC-UV-MS all showed no organic compound exceeded the AET with the OXYCAPT CCS."

filling volume of the vial, maximum number of vials administered per day and the concentration factor due to sample work-up. The results of the analyses with HS-GC-MS, GC-MS and LC-UV-MS all showed no organic compound exceeded the AET with the OXYCAPT CCS (Table 2).

In the study with ICP-MS, no elemental impurities exceeded their permitted daily exposure (PDE) as outlined in ICH Q3. Aluminium and tungsten, which are not listed in ICH Q3D, were also not present at a significant level (Table 3). This result indicates that OXYCAPT can contribute to a safety assessment for drugs and the pH stability of drug solution.

Element	0.1% PS-20 pH 10 buffer	pH 3 buffer	PDE	Element	0.1% PS-20 pH 10 buffer	pH 3 buffer	PDE
	Amount administered with 5 vials (μg)		(µg)		Amount administered with 5 vials (µg)		(µg)
Ag	< 1.50	< 1.50	15	Os	< 1.00	< 1.00	10
As	< 1.50	< 1.50	15	Pb	< 0.50	< 0.50	5
Au	< 30	< 30	300	Pd	< 1.00	< 1.00	10
Ва	< 70	< 70	700	Pt	< 1.00	< 1.00	10
Cd	< 0.2	< 0.2	2	Rh	< 1.00	< 1.00	10
Со	< 0.5	< 0.5	5	Ru	< 1.00	< 1.00	10
Cr	< 110	< 110	1100	Sb	< 9	< 9	90
Cu	< 30	< 30	300	Se	< 8	< 8	80
Hg	< 0.3	< 0.3	3	Sn	< 60	< 60	600
Ir	< 1	< 1	10	Ti	< 0.8	< 0.8	8
Li	< 25	< 25	250	V	< 1	< 1	10
Мо	< 150	< 150	1500	Al	< 6	< 20	n.a
Ni	< 2	< 2	20	W	< 20	< 20	n.a

Table 3: Elemental extractables profile of OXYCAPT.

CONCLUSION

In conclusion, these latest results have contributed to the ongoing studies verifying OXYCAPT's superior properties for biologics and gene/cell therapies. In addition to the advantages of COP, such as a strong water vapour barrier, high break resistance, very low extractables and low protein adsorption, OXYCAPT also provides a strong oxygen and UV light barrier. MGC believes that OXYCAPT offers a multitude of benefits to the rapidly growing field of biologics and gene and cell therapies. "These latest results have contributed to the ongoing studies verifying OXYCAPT's superior properties for biologics and gene/cell therapies."

ABOUT THE COMPANY

Mitsubishi Gas Chemical is a major chemical products manufacturer, operating across a wide range of fields, from basic chemicals to fine chemicals and functional materials. In 2012, MGC established a new division as a centre for continually creating new businesses. In the field of drug delivery, the company has developed the OXYCAPT plastic vial and syringe as an alternative to glass containers.

ABOUT THE AUTHORS

Hiroki Hasegawa, MD, is a researcher in MGC's Advanced Business Development Division. He earned a Diploma in Science in 2013 and a Master of Science degree in 2015 from Osaka University (Japan). He has been working for MGC since April 2015, in charge of macromolecular science, especially in composition development of thermosetting resin. In 2018, he joined the development team for OXYCAPT.

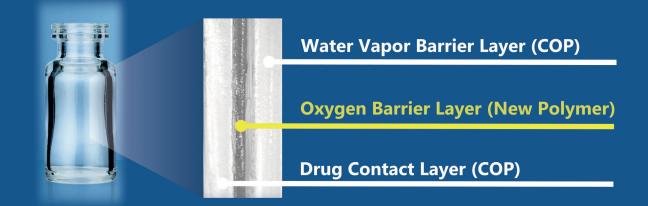
Tomohiro Suzuki graduated from Waseda University (Japan) in 1997 and joined MGC in 1998. He belonged to the Oxygen Absorbers Division until 2011, after which he was transferred to the Advanced Business Development Division in 2012 to be a member of the OXYCAPT development team. Since then, he has been in charge of marketing for the OXYCAPT vial and syringe. His current position is Associate General Manager.



Register online at: www.pharmaedresources.com

For further info, contact Kim: (217) 721-5774, or email us: khubbard@pharmaedresources.com

OXYCAPT[™] Multilayer Plastic Vial Multilayer Structure



- Excellent Oxygen Barrier
- High Water Vapor Barrier
- Very Low Extractables
- Low Protein Adsorption
- Excellent Ultraviolet Barrier
- High Break Resistance
- High pH Stability
- Gamma-sterilized Vial
- For Biologics & Regenerative Medicine
- Customizable



2, 6, 10, 20mL Vial



Nest & Tub for Vial



MITSUBISHI GAS CHEMICAL

Mitsubishi Gas Chemical Company, Inc. https://www.mgc.co.jp/eng/products/abd/oxycapt.html Mitsubishi Gas Chemical America, Inc. http://www.mgc-a.com Mitsubishi Gas Chemical Europe GmbH https://www.mgc-europe.de